

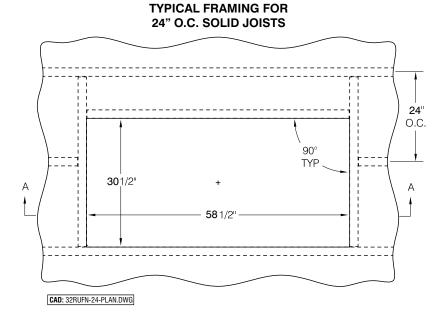
Attic Storage Lifting System

Rough-In Guide for Solid Lumber Joists

Applicable Product Models: 32, 32H, 32HX, 32W, 32WH, 32WHX


Roughing-In Notes:

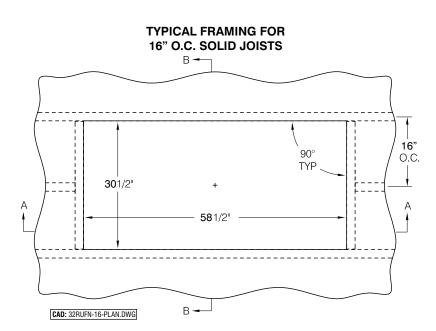
Tolerance for opening dimensions is +1/4" (6mm), -0" (-0mm). The opening must be square and the side walls perpendicular. Maximum joist height is 18" tall. See specification sheet for maximum floor-to-floor height of specific models. For detailed framing suggestions, see the <u>Versa Lift Installation Guide</u>.

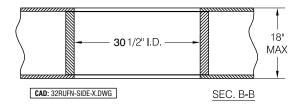


IMPORTANT NOTE:

The required finished opening is 30.5×58.5 " with smooth sidewalls. Whenever joist hanger brackets are used to frame the opening, they must be covered to prevent interference with the lifting platform operation. 2×2 " "L" shaped flashing strips (4) are provided by BPG to cover hanger brackets and nail head in the corners of the lift opening.







IMPORTANT NOTE:

The required finished opening is 30.5×58.5 " with smooth sidewalls. Whenever joist hanger brackets are used to frame the opening, they must be covered to prevent interference with the lifting platform operation. 2×2 " "L" shaped flashing strips (4) are provided by BPG to cover hanger brackets and nail head in the corners of the lift opening.



Attic Storage Lifting System

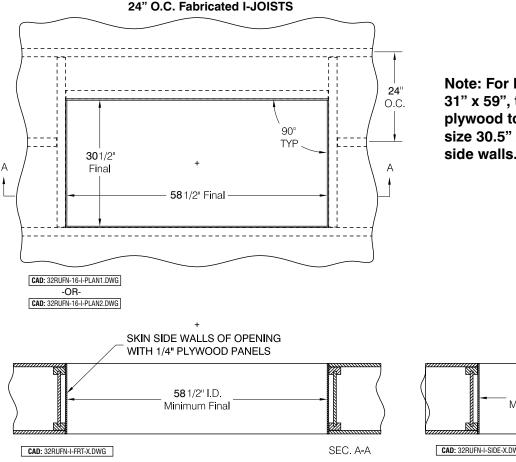
Rough-In Guide for Fabricated "I-Joists"

TYPICAL FRAMING FOR

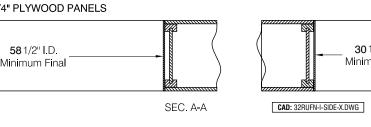
Applicable Product Models: 32, 32H, 32HX, 32W, 32WH, 32WHX

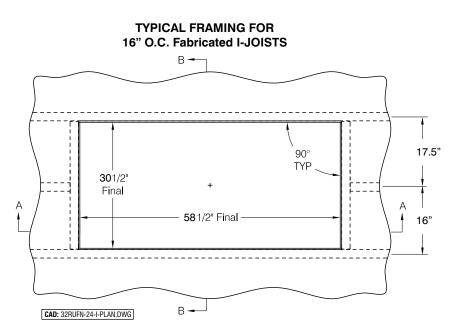
Roughing-In Notes:

For I-Joists, frame the opening 1/2" larger in each dimension, then skin the side walls with 1/4" plywood for a smooth opening. Tolerance for opening dimensions is +1/4" (6mm), -0" (-0mm). The opening must be square and the side walls perpendicular. Maximum joist height is 18" tall. See specification sheet for maximum floor-to-floor height of specific models. For detailed framing suggestions, see the Versa Lift Installation Guide.



Note: For I-Joists, frame opening 31" x 59", then skin inside with 1/4" plywood to make the final opening size 30.5" x 58.5" with smooth side walls.





301/2"I.D. 18" Minimum Final MAX SEC. B-B

Note: For I-Joists, frame opening 31" x 59", then skin inside with 1/4" plywood to make the final opening size 30.5" x 58.5" with smooth side walls.

Important: To get the required 31" x 59" opening, one I-Joist must be shifted 11/2" off-center - or - you must cut two I-Joists and box in the opening using a stringer.



(405) 516 2412